

Asian Journal of Food Research and Nutrition

Volume 3, Issue 2, Page 343-357, 2024; Article no.AJFRN.115536

Enhancing Muffins: Elevating Physicochemical and Nutritional Qualities through Malted Barley Flour Incorporation

Mohit Khadka ^a, Ganga Sangroula ^{a*}, Kunjal Shrestha ^b and Pradeep Sangroula ^c

^a Department of Food Technology, Institute of Science and Technology (IOST), Tribhuvan University, Central Campus of Technology CCT, Sunsari, Nepal. ^b Faculty of Science and Technology, Central Department of Food Technology CDFT, Tribhuvan University, Dharan, Nepal. ^c Food Technology and Quality Control Office, Japakourdham, Nepal.

° Food Technology and Quality Control Office, Janakpurdham, Nepal.

Authors' contributions

This work was carried out in collaboration among all authors. Author MK did the writing-reviewing & editing, writing-original draft, methodology, investigation, formal analysis, data curation. Author GS did the writing-original draft, reviewing & editing, conceptualization, software, visualization, methodology, supervision, investigation, resources. Author KS did the supervision, visualization, conceptualization. Author PS did the visualization, conceptualization, supervision, reviewing & editing. All authors read and approved the final manuscript.

Article Information

Open Peer Review History:

This journal follows the Advanced Open Peer Review policy. Identity of the Reviewers, Editor(s) and additional Reviewers, peer review comments, different versions of the manuscript, comments of the editors, etc are available here: https://www.sdiarticle5.com/review-history/115536

	Received: 10/02/2024
Original Research Article	Accepted: 15/04/2024
onginal rescalon Altiole	Published: 17/05/2024

ABSTRACT

Barley is mostly utilized for feeding and beer production, with limited use in cereal-based products. Barley is gaining popularity among agriculture and food scientists because of its high dietary fiber (such as β -glucan), vitamin, and mineral content. The current study aimed to include malted barley flour (MBF) as a partial substitute for wheat flour (WF) to enhance the sensory, physicochemical, and nutritional aspects of muffins. The recipe was formulated through Design Expert 13 software for

^{*}Corresponding author: E-mail: samyogsangroula511@gmail.com;

Cite as: Khadka, M., Sangroula, G., Shrestha, K., & Sangroula, P. (2024). Enhancing Muffins: Elevating Physicochemical and Nutritional Qualities through Malted Barley Flour Incorporation. Asian Journal of Food Research and Nutrition, 3(2), 343–357. Retrieved from https://journalajfrn.com/index.php/AJFRN/article/view/137

mixed design as partially substituting wheat flour with malted barley flour within the range 0 to 50 parts and coded samples A, B, C, D, E, F, and G accordingly, and we performed necessary analyses (chemical, sensory assessments, antioxidant activity, and absorption capacity). From the sensory analysis, the findings showed that sample C (83.33%WF: 16.67%MBF) was superior among all the samples. Furthermore, water absorption capacity, oil absorption capacity, and foaming capacity were determined to be higher (2.24, 2.45, and 0.86 g/g) in sample C as compared to sample A. On the contrary, control sample A exhibited a higher foaming capacity (18.27%) and bulk density (0.74 g/cm³). Overall, nutritional composition revealed that the best-formulated muffin had a significantly higher (p<0.05) amount of crude protein (18.1%), crude fiber (2.13%), total ash (1.95%), carbohydrate (51.02%), antioxidant activity (43.4%), calcium (70 mg/100g), and iron (9.2 mg/100g), except for moisture (27.6%) and crude fat (26.5%). Hence, the finding provides actionable recommendations for entrepreneurs to improve the nutritional and sensory attributes of regular muffins by applying MBF up to 16.67 parts.

Keywords: Malted barley flour; cereal-based product; functional food; sensory attributes; nutritional value.

1. INTRODUCTION

Muffin a cereal-based snack, due to its distinct pleasant flavor and easily digestible qualities, has been regarded as the most popular morning breakfast in recent years [1]. In several regions of the world, muffins are reasonably priced and well-liked [2]. Flour, sugar, fat, and eggs are the main constituents of muffins, all the ingredients have a significant impact on the final product's structure, appearance, and eating quality [3,4]. For the preparation of muffins, flour is a major ingredient [1], including the proteins glutenin, gliadin, as well as carbohydrates, which together hold all ingredients and give the baked product its finished shape [5].

Barley (Hordeum vulgare) is mostly used to generate malt for beer production and animal feed; however, it has recently gained popularity as an ingredient in a variety of bakery goods and extruded foods, such as breads, muffins, snacks, etc. [6,7,8]. The dietary fiber, β-glucan, and nonstarch polysaccharides found in barley have contributed to its significant appeal [9,10]. Global barley production in the crop year 2021/2022 was 147.05 million metric tons, down from about 160.53 million metric tons in 2020/2021. With an annual production of 52.75 million metric tons, Europe was the world's top producer of barley, followed by Asia, and America [8]. A significant portion of the world's barley is grown in areas where rice and other cereals, like maize, cannot thrive [9]. There is a correlation between consuming cereals and other dietary products based on cereal and a lower risk of certain serious illnesses [11]. It has been observed that eating a diet high in whole grains has several health benefits, one of which is lowering the risk of cardiovascular disease (CVD) [12,13]. Barley

species with the highest β -glucan content are almost twice as high as the content in oats, concentrated β-glucan generated from barley lowers blood cholesterol levels in animals with hypercholesterolemia, such as hamsters. Consequently, eating a diet high in barley was discovered to be essential for studies that observed drops in blood cholesterol levels [14]. Additionally, barley grains are distinguished by the antioxidants it contain, which include aminophenolic compounds, tannins. proanthocyanidins, chalcones, flavonols, flavones, lignans, and flavanones, As a result, adding barley to a wheat-based product can increase the nutritional value of wheat flour and products derived from it [15,16]. The process of malting involves the modification of grain components to make them more easily soluble [10]. Moreover, the activity of enzymes is created during seed germination to produce fermentable and free amino acids. sugar Steeping, germination, and kilning are the typical phases involved in malting [17]. The malting of barley increases the availability of proteins, α -amylase, vitamins, and amino acids, especially tryptophan. methionine, and lysine, and lowers the glycemic index and anti-nutritional factors [18].

Furthermore, several nutrients, including some vitamins, minerals, and dietary fiber, are lacking in the wheat flour used to make muffins [19]. Some critical amino acids, including lysine, tryptophan, and threonine, are absent in wheat flour [20]. Although malted barley is a very nutrient-dense cereal, it is rarely used to bake goods. Making muffins with malted barley would significantly increase the crop's use in applications other than brewing. The use of malted barley improves organoleptic properties

and boosts bio-functional substances because it softens the texture and intensifies the flavor of the grains, giving the resultant muffin a distinct flavor [21]. Numerous studies have shown that barley may be used in a variety of processed foods, including bread, Asian noodles, biscuits, cookies, and muffins [22,23,24]. The addition of barley to wheat flour boosts β-glucan content in the finished product [15,25]. In many studies, malted barley enhances the product's texture, flavor, aroma, and nutritional content [26]. Wheat flour muffins lack several essential amino acids, particularly lysine, they are regarded as lownutrient foods. However, by fortifying wheat flour with non-wheat proteins and fiber in varying amounts, the amino acid profile of the flour is improved, increasing the quality of the protein and fiber in muffins [27].

Farmers can widely cultivate barley all over the world, and if food producers could make malt flour in sufficient quantities, this may prove to be a much cheaper muffin component to enhance the quality of wheat muffins [28]. The main goal of scientific work is to add malted barley flour to the recipe for muffins to overcome nutritional shortcomings, and sensory quality, and also implement it in the baking industry. In a broader perspective, we highlighted the addition of malted barley flour (MBF) in muffins to enhance the overall acceptability profile and build a foundation for the baking industry to apply MBF in wheat flour muffins to enrich muffins.

2. MATERIALS AND METHODS

2.1 Raw Materials

Wheat flour (*Triticum aestivum*) and barley (*Hordeum vulgare*) were purchased from the local market of Dharan, Nepal. All the necessary apparatus and chemicals were obtained from the Central Campus of Technology Laboratory (CCT), Dharan, Nepal. All the baking ingredients butter (Amul butter), sugar, baking powder, and eggs were obtained from the local market of Dharan, Nepal.

2.2 Methods

2.2.1 Preparation of barley malt

The malting process was taken from Ojha et al. [29] with slight modifications. Cleaning is the initial process before malting, where husks, immature grains, and light particles are winnowed away in this stage, while heavier particles like specks and stones are separated by gravity as a result of the winnowing process. Following, the cleaned seed kernels were soaked for four hours in alkaline water (2% lime solution), 2% lime concentration was useful in lowering the aflatoxin levels in grains [30], then soaked for twenty-four hours in potable water (barley: water/1:3), with frequent draining and one hour of air rest every eight hours. Steeping was carried out at an average ambient temperature of 28°C until a moisture content of 42-45% was reached. Following, the steeped grains were first gathered in a muslin towel and twirled to remove any remaining water. They were then stored for germination at an average room temperature of 28°C and 85% relative humidity. Grain drying can be prevented by misting potable water on muslin fabric and rewetting it every 12 hours. During germination. the grain bed was periodically stirred and mixed to aerate the mass and balance the moisture and temperature. The germination process lasts for about 5 days. To prevent additional germination. the barley that was germinating was dried. In a cabinet drier, multistage drying was done at 45°C for 6 hours, 50°C for 4 hours, 55°C for 8 hours, 70°C for 1 hour, and 80°C for 3 hours, or until the desired constant weight was reached. Following a period of drying, the rootlets were removed, the malt was ground using a grinder, and the resulting malted barley flour was sealed in a glass container.

2.2.2 Determination of threshold for malted barley flour

The independent variable for the experiment is the malted barley flour used to prepare muffins. The trial experiment was used to determine the threshold for malted barley flour. The trial experiment concluded that muffins with hiaher 50% percentages than were unacceptable. As a result, 0 to 50% is the criterion for malted barley flour. The recipe was developed using Design Expert, 13. To formulate the recipe, a simple lattice pattern known as mixed design was employed, and presented in Table 1. The muffins were prepared according to the recipe, and each recipe was assigned a code, A, B, C, D, E, F, and G, respectively.

2.2.3 Preparation of muffins

As suggested by the Design Expert, 13 different proportions of wheat and barley malt were used for the preparation of the muffins. To create a batter, the egg was beaten for two minutes, and the sugar and shortening were creamed, these components were then combined with water, composite flour, and baking powder. To produce muffins, the batter was made, panned, and cooked at 215°C for 20±3 minutes [31].

Ingredients	Α	В	С	D	Е	F	G
Wheat flour (parts)	100	87.5	83.33	75	66.66	62.5	50
Barley Malt (parts)	0	12.5	16.67	25	33.33	37.5	50
Sugar (gm)	60	60	60	60	60	60	60
Fat (gm)	65	65	65	65	65	65	65
Baking powder (gm)	1.42	1.42	1.42	1.42	1.42	1.42	1.42
Egg (gm)	57	57	57	57	57	57	57
Water (gm)	31	31	31	31	31	31	31

Table 1. Formulations of recipe

2.2.4 Chemical analysis for raw material and product

Moisture content, crude protein (Nx6.25), crude fat, crude fiber, total ash, and reducing sugar (automated colorimetry, utilizing autoanalyzer modules to measure wavelength at 420nm) were determined by the method as described by AOAC [32] and Ranganna [33].

Carbohydrate was determined by the weight difference method as described by AOAC [32].

Carbohydrate (%) =
$$100 - (\%CP + \%CF + \%A + \%CF)$$
 [Eq. 1]

Where %CP, %CF, %A, and %CF are crude protein, crude fat, total ash, and crude fat, respectively.

The foaming capacity of malted barley flour and wheat flour was determined using a method described by Narayan and Narasinga Rao [34]. Likewise, water and oil absorption capacities were determined according to the method described by Okezie and Bello [35]. Emulsion capacity was determined by applying the procedure of Abbey and Ibeh [36] with a slight modification.

2.2.5 Determination of minerals

According to AOAC 2012 [32], iron and calcium were determined. Iron content was then colorimetrically measured at 480 nm with 100% transmittance set as the blank. The calcium content was determined by dissolving the precipitate in hot, diluted H_2SO_4 , Standard KMnO₄ will be used for titration.

2.2.6 Free radical scavenging activity (%RSA)

Extracts' antioxidant RSA (free radical scavenging activity) properties were assessed using the methodology outlined by Vignoli et al. [37]. Multiple extract dilutions were made with

80% methanol. Then, 1 ml of the extract was mixed with 2 ml of 0.1 mM 2, 2-diphenyl-1-1picrylhydrazyl (DPPH) solution. The absorbance was finally measured in a spectrophotometer at 517 nm after the sample had been incubated for 30 minutes in the dark. The result was shown on the screen. The scavenging activity % of DPPH was determined by applying Equation 2.

% scavenging activity = $\frac{Ac - As}{Ac} \times 100\%$ [Eq. 2] Where Ac is the absorbance of the control and As is the absorbance of the test sample.

2.3 Sensory Analysis

The sensory analysis for overall quality will be conducted by semi-trained panelists, which will include teachers and students from the Central Campus of Technology. The characteristics for the sensory evaluation include texture, appearance, color, texture, taste, aroma, and overall acceptability [38].

2.4 Statistical Analysis

All measurements were made in triplicate, and the experiment was carried out in triplicate. The collected data was statistically evaluated using Genstat Discovery Edition 12.1 for Analysis of Variance (ANOVA) at a 5% threshold of significance [39]. Likewise, in the case of an independent t-test, IBM SPSS 20 (IMB Corporation, Marlborough, MA, USA) was performed by applying equality of variances and means at a 95% confidence interval [40]. Microsoft Excel LTSC MSO (version 2207), developed by Microsoft Corporation (2021) was used for data documentation, calculations, and graph plots.

3. RESULTS AND DISCUSSION

This work was done to prepare the standard quality of several muffin formulations using various ratios of malted barley to wheat flour.

Parameter %	Wheat flour	Un-malted barley flour	Malted barley flour
Moisture content (%wb)	11.55 ± 0.04	11.2 ± 0.23	4.9 ± 0.13
Crude protein (%db)	9.76 ± 0.07	11.9 ± 0.38	14.4 ± 0.42
Crude Fat (%db)	1.23 ± 0.07	4.6 ± 0.13	2.22 ±0.10
Crude fiber (%db)	0.64 ± 0.11	5.95 ± 0.29	8.25 ±0.13
Total ash (%db)	0.52 ± 0.12	2.93 ± 0.52	2.61 ± 0.11
Carbohydrate (%db)	87.85 ± 0.94	74.62 ± 0.97	65.72 ± 0.81
Antioxidant activity	5.20 ± 0.45	23.92 ± 0.88	34.76 ± 1.27
(%RSA)			
Reducing sugar (%db)	0.65 ± 0.06	1.3 ± 0.44	5.12 ± 0.15
Calcium (mg/100g)	36 ± 0.64	140 ± 1.04	165 ± 1.52
Iron (mg/100g)	3.2 ± 0.13	4.95 ± 0.34	8.40 ± 0.10

Table 2. Proximate composition of wheat flour (WF), un-malted and malted barley flour (MBF)

*Values are the means ± standard deviations of the three determinations. wb=weight basis, db=dry basis, and RSA= Free Radical Scavenging Activity

Parameter (%)	Wheat flour	Malted barley flour
Moisture content (wb)	11.55 ± 0.04 ^a	4.9 ± 0.13 ^b
Crude protein (db)	9.76 ± 0.07^{a}	14.4 ± 0.42^{b}
Crude fat (db)	1.23 ± 0.07ª	2.22 ±0.10 ^b
Crude fiber (db)	0.64 ± 0.11ª	8.25 ±0.13 ^b
Total ash (db)	0.52 ± 0.12^{a}	2.61 ± 0.11 ^b
Carbohydrate (db)	87.85 ± 0.94 ^a	75.52 ± 0.81 ^b
Antioxidant activity (% RSA)	5.20 ± 0.45^{a}	34.76 ± 1.27 ^b
Reducing sugar (db)	0.65 ± 0.06^{a}	5.12 ± 0.15 ^b
Calcium (mg/100g)	36 ± 0.64^{a}	165 ± 1.52 ^b
Iron (mg/100g)	3.2 ± 0.13^{a}	8.40 ± 0.10^{b}

Table 3. Proximate	composition o	f WF and MBF
--------------------	---------------	--------------

*Values are the means ± standard deviations of the three determinations. Mean sharing the same letter within a column is non-significant. Means followed by different letters within each column are significant and tested at a 5% level of significance. wb: wet basis, db: dry basis, RSA: Free Radical Scavenging Activity

Wheat flour (WF) and barley malt flour (MBF) were blended into 7 different ratios : A (100%WF:0%MBF), B (87.5%WF:12.5%MBF), C (83.33%WF:16.67%MBF), D (75%WF:25%MBF), E (66.67%WF:33.33%MBF), F (62.5%WF: 37.5%MBF), and G (50%WF:50%MBF), respectively.

3.1 Proximate Composition of Flour

The proximate composition of wheat, un-malted, and malted barley flour was obtained and presented in Table 2.

The chemical composition of wheat flour was analyzed and the results revealed that moisture content was 11.55 %, crude protein was 9.76 %, and crude fat was 1.23 %, respectively results corresponding with [41]. Similarly, the chemical composition of barley flour was analyzed, and similar results were reported [42].

3.2 Chemical Composition of Wheat Flour and Malted Barley Flour

The proximate composition of wheat flour (WF) and malted barley flour (MBF) was determined and a t-test was conducted among them, and presented in Table 3.

showed a significant Statistical analysis difference (p<0.05) in all the parameters of WF and MBF from each other. The moisture content of the wheat flour was found to be 11.55% within the range described by Sarwar [43] and the moisture content of malted barley flour was reduced to 4.9% within the range given by Arif et [44], which was due to the enzyme al. inactivation process during malting, i.e., kilning. A variety of enzymes were triggered during germination by the hydration process, and these enzymes hydrolyzed and solubilized food stores. Following, the protein content of wheat flour was within the range as revealed by [2,41]. Likewise,

the sample of malted flour showed an increase in crude protein content. It was found that when barley grains were malted, their protein content rose. Furthermore, enzymes and nutrients that are made more bioavailable during the malting process may have contributed to the increase in protein content of malted barley flour, which was within the range described by Traore et al. [45].

The crude fat content of WF and MBF was found to be 1.23% and 2.22% respectively. Crude fat in the WF sample was found within the range reported by J. Lin et al. [46] and that of MBF was found to be similar to the result reported by Arif et al. [44]. Likewise, the crude fiber content in MBF was found to be higher than that in WF. This is due to the rise in bran matter and the building of dry matter during the germination process. As a result, high fiber content is crucial digestion, hormone production. for and cardiovascular health. The crude fiber in WF was observed to be similar to the value reported by Cheng and Bhat [47], whereas it was a bit higher as reported by Ikhtiar and Alam [48]. The crude fiber content of MBF was aligned with the result reported by [44,49]. Following this, the total ash content in WF was the lowest as compared to MBF. Higher mineral levels are indicated by a higher ash content. The value of total ash found in the whole WF correspondence to Shrestha [50], which was 0.52%, it was lower as revealed by J. Lin et al. [46], and 2.61% of the total ash content in MBF was within the range reported by Traore et al. [45].

WF (p<0.05) had significantly different carbohydrate content as compared to MBF, which was similar to the findings of different researchers [47,51,52]. According to Sramkova et al. [53], the amount of starch contained in wheat grain varied between 60 to 75%, which was within the range of our findings. The carbohydrate content in MBF was slightly higher reported by Farooqui et al. [54]. than Subsequently, it is reported that the antioxidant activity in MBF is greater than in wheat flour this

is due to the presence of flavonoids, polyphenols, enzyme activity, and vitamin E, which are produced during the malting process [55]. Following this, the calcium content and iron content of WF were in close agreement with the findings of Ikhtiar and Alam [48]. The calcium content in MBF was found to be 165 mg/100g, which is slightly higher as revealed by Youssef et al. [42]. The value of iron content is similar to the result that aligns with Narsih et al. [49].

3.3 Functional Properties

The functional properties study of flour is very crucial to determining glutein formation, and enzymatic activity, which particularly influence the texture, structure, and overall quality of muffins. These values are presented in Table 4.

The water absorption capacity of 100% WF was slightly lower than that of 83.33% WF: 16.67 MBF: a similar result was reported by Esatbeyoglu et al. [56], which is due to the rise in fiber content and protein content from the MBF. Additionally, flour with an increase in water absorption ratio is a good indication of producing quality-baked products. The oil absorption capacity of 100% WF was found to be less than that of 83.33% WF: 16.67 MBF [57,58], As the oil absorption capacity of flour is very crucial, oil is a flavor enhancer and provides a good mouthfeel for foods [58]. Likewise, the emulsion capacity and foaming capacity of flour play an important role in the baking industry, It was observed that an emulsion capacity of 100% WF was less than 83.33% WF:16.67% MBF. On contrary, the foaming capacity was the found to be higher in the control muffin than that of the best-formulated muffin [57,58]. Following, the sample of 100% WF had a greater value (0.74 g/cm³) than that of 83.33% WF:16.67% MBF (0.69 g/cm³). Bulk density presents the idea of the relative volume and type of packaging material required for the product [59].

Properties	100% WF (for control sample A)	83.33% WF: 16.67 MBF (best product sample C)
Water absorption capacity (g/g)	1.92 ± 0.22	2.24 ± 0.45
Oil absorption capacity (g/g)	2.4 ± 0.14	2.45 ± 0.65
Emulsion capacity (g/g)	0.68 ± 0.33	0.86 ± 0.22
Foaming capacity (%)	18.27 ± 0.72	16.92 ± 0.36
Bulk density (gm/cm ³)	0.74 ± 0.18	0.69 ± 0.19

Table 4. Functional properties of flour

*Values are the means ± standard deviations of the three determinations. WF= wheat flour and MBF= barley malted flour

3.4 Sensory Properties of Different Treatments

A sensory analysis was performed on the muffin prepared with various ratios of wheat flour (WF) and malted barley flour (MBF). The coded samples were given to 11 semi-trained panelists for sensory evaluation using a 9-point hedonic rating (like extremely =9, dislike extremely=1). After performing sensory tests, they were asked to give a score on experimental muffins for appearance, color, aroma, taste, texture, and overall acceptability. Statistical analysis at a 5% level of significance was used to select the best muffin among all of these samples.

3.4.1 Effect of formulation on appearance

Fig. 1 illustrates that the average appearance scores were observed to be 6.80, 6.40, 7.50, 7.30, 6.60, 6.20, and 5.80, for the muffin formulations A, B, C, D, E, F, and G, respectively. Muffin sample C, containing 83.33% WF: 16.67 MBF parts was significantly higher (p<0.05) than all the muffin samples except sample D. Statistical analysis showed that the incorporation of malted barley flour in the muffin had a significant effect (p<0.05) on the appearance of the various muffin formulations.

The sample C (83.33%WF: 16.67%MBF) got the highest score, conversely, samples F (62.5%WF: 37.5%MBF) and G (50%WF:50%MBF) ranked lowest score, which may be due to non-glutinous flour reducing loaf volume, which provides poor crumb appearance and decreases acceptability [60]. To achieve the desired quality of muffin, an appropriate balance in the amount of two major protein components (glutenin and gliadin) in

wheat gluten is required. Furthermore, the substitution of gluten proteins for non-glutenforming proteins causes a dilution effect and consequently weakens the dough. Malted barley flour interferes with gluten formation in both a direct and indirect way; the direct effect is related to an interaction between malted barley flour and gluten proteins, and the indirect effect is related to water and the availability of wheat proteins [61].

3.4.2 Effect of formulation on color

The mean sensory scores for color were observed to be 7.3, 7.2, 7.1, 6.4, 5.9, 5.9, and 5.1 for the muffin formulations A, B, C, D, E, F, and G, respectively (Fig. 2). Statistical analysis showed the incorporation of malted barley flour had a significant effect (p<0.05) on the color of the different muffin formulations. In general, it was observed that product A got the highest score and showed no significant difference (p>0.05) with samples B and C; on the other hand, it was significantly different (p<0.05) with samples D, E, F, and G, respectively.

During the sensory examination, researchers discovered that single wheat flour products had superior color compared to other flour products [62,63]. Furthermore, it might be that people like the naturally yellowish-white color of muffins produced just from whole wheat flour; however, when the flour contains malted barley, it takes on a deeper hue during baking, which results in muffins that are somewhat darker in color than control muffins. In sample G, a darker brown color may be the result of a higher level of malted barley flour incorporation, which may also be the reason for a lower level of color acceptability [64,65].

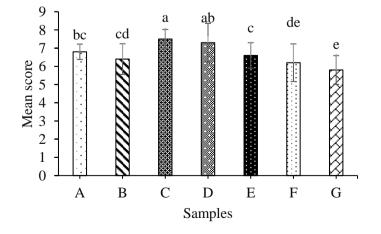


Fig. 1. Mean sensory scores for the appearance of muffins of different formulations

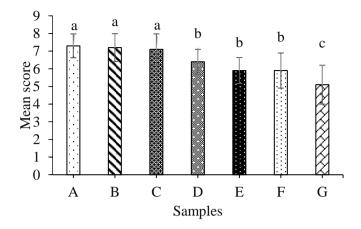


Fig. 2. Mean sensory scores for the color of muffins of different formulations

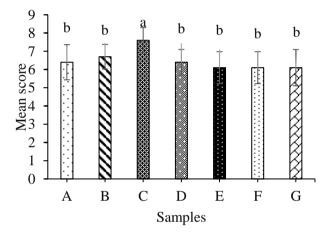


Fig. 3. Mean sensory scores for the aroma of muffins of different formulations

3.4.3 Effect of formulation on aroma

The average mean aroma for the muffin formulations A, B, C, D, E, F, and G was found to be 6.40, 6.70, 7.60, 6.40, 6.10, 6.10, and 6.10, respectively (Fig. 3). Malted barley flour was shown to have a substantial (p<0.05) impact on the aroma of the various muffin formulations using statistical analysis. From the observation, sample C (83.33%WF: 16.67%MBF) was found to be the highest. Furthermore, malted barley flour has higher water as well as oil observation capacity, which leads to good flavor development and a better mouthfeel [66].

Samples E, F, and G, which included the muffins with the largest percentage of malted barley, scored lowest, which may have been caused by the muffin's higher total phenolic and flavonoid content, which gave the panelists an unsatisfactory aroma or flavor aligning with Udeh et al. [67]. It was discovered that sample C's flavor was well-balanced and blended overall, making it superior to other product formulations.

3.4.4 Effect of formulation on taste

Statistical investigation revealed a substantial (p<0.05) impact on the taste when malted barley flour was partially substituted for wheat flour. The mean sensory scores for the taste of muffin samples with varying formulations are displayed in Fig. 4. Moreover, when compared to the other samples, Sample C seemed to have the best flavor. Sample C was discovered to differ considerably from all the other samples. On the other hand, samples E, F, and G had the lowest scores out of all the formulations, suggesting that a higher percentage of malted barley flour in the mav decrease the product's formulations acceptance in terms of taste [56]. Overall, sample C's composition shows that it is balanced for a decent muffin taste since the muffins have a characteristic, pleasing malty flavor.

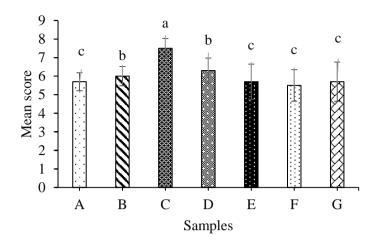


Fig. 4. Mean sensory scores for taste of the muffins of different formulations

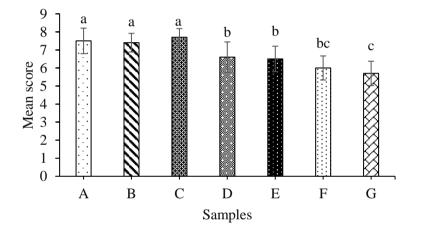


Fig. 5. Mean sensory scores for texture of muffins of different formulations

3.4.5 Effect of formulation on texture

The mean scores of the muffin formulations A, B, C, D, E, F, and G were found to be 7.50, 7.40, 7.70, 6.60, 6.50, 6.0, and 5.70, respectively (Fig. 5). An examination of the data using statistical methods revealed that the texture was significantly affected (p<0.05) when wheat flour was partially substituted with malted barley flour.

Sample C got the highest score, which was not significantly different (p>0.05) from samples A and B, however, there was a significant difference (p<0.05) with samples D, E, F, and G. The texture score drops with increasing amounts of malted barley flour, possibly as a result of the muffin being firmer. The outcome is consistent with research by Chiou et al. [68], who discovered that substituting a larger quantity of

other flour for wheat flour increases the fiber content, resulting in muffins with a firmer texture. The texture score declined as the amount of malted barley flour increased, possibly as a result of the crust's fissures and harder texture. Sample C had a solid texture and no cracks, which might indicate that there was enough gluten development. Given its significant impact on customer acceptability of the product, texture is a crucial consideration when evaluating muffins [69].

3.4.6 Effect of formulation on overall acceptability

The mean sensory scores for overall acceptability for muffin formulations A, B, C, D, E, F, and G were found to be 6.60, 6.90, 7.50, 6.80, 6.10, 5.90, and 5.40, respectively (Fig. 6).

A statistical examination of the experimental data revealed that there was a significant difference (p<0.05) in the overall acceptability of samples that had a partial substitution of malted barley flour.

Sample C had the highest overall panelist acceptance score, which may have been attributed to its excellent flavor, appearance, taste, and texture. Sample G largest percentage of malted barley flour may have contributed to its lowest overall acceptance score [56]. In sample C, the right amount of malted barley flour composition produced a pleasing texture and mouthfeel. Based on statistical sensory analysis, sample C, which was formulated as malted barley flour: wheat flour 16.67:83.33, was determined to be the best product.

3.5 Proximate Composition of Control and Best-formulated Muffin

Applying statistical sensory analysis, the best product was found to be sample C, which was prepared as malted barley flour: wheat flour 16.67:83.33. Table 5 illustrates the chemical composition of the control muffin and the optimum formulation muffin.

The optimal formulation's moisture content and crude fat were determined to be not appreciably different from the control muffins (p>0.05). The moisture content of the control muffin and the best-formulated muffin were found to be 27.6% and 28.3%, respectively. The overall moisture content as well as crumb and crust moisture were found to be slightly higher after the incorporation of malted barley flour in product C. The possible reason could be due to the higher amount of soluble dietary fiber (SDF) in malt flour [55]. Moreover, the higher moisture content makes it very prone to microbial attack, which could decrease the shelf life of the product. However, it gives characteristic firmness to the bread. Likewise, the slightly higher fat content in the best-formulated muffin (C) is due to the malted barley flour contributing to the rise in fat.

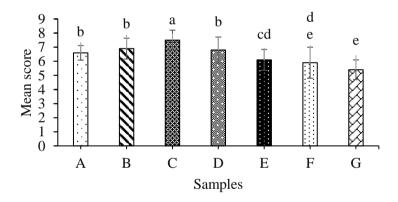


Fig. 6. Mean sensory scores for the overall acceptability of muffins of different formulations

Parameters	Control muffin (A)	Best formulation (C)
Moisture (% wb)	27.6 ± 0.26 ^a	28.3 ± 0.65^{a}
Crude protein (% db)	16.92 ± 0.15ª	18.1 ± 0.1 ^b
Crude fat (% db)	26.5 ± 0.36ª	26.8 ± 0.26^{a}
Crude fiber (% db)	1.2 ± 0.2^{a}	2.13 ± 0.14^{b}
Total ash (% db)	1.39 ± 0.25ª	1.95 ± 0.13 ^b
Carbohydrate (% db)	53.99 ± 0.52^{a}	51.02 ± 0.15 ^b
Antioxidant (RSA %)	37.67 ± 0.5^{a}	43.4 ± 0.2^{b}
Crumb Moisture (% wb)	31.2 ± 0.4^{a}	33.6 ± 0.45^{b}
Crust Moisture (% wb)	14.81 ± 0.17 ^a	15.7± 0.34 ^b
Calcium (mg/100g)	39 ± 0.2^{a}	70 ± 0.16^{b}
Iron (mg/100g)	7.2 ± 0.34^{a}	9.2 ± 0.30^{b}

*Values are the means ± standard deviations of the three determinations. Mean sharing the same letter within a column is non-significant. Means followed by different letters within each column are significant and tested at a 5% level of significance. wb: wet basis, db: dry basis, RSA: Free Radical Scavenging Activity

Comparing the best formulation to the control muffin, it was discovered that the crude protein. crude fiber, total ash, carbohydrate, antioxidant activity, calcium, and iron were considerably greater (p<0.05). The protein content increased with the partial addition of malted barley flour to the control muffin from 16.92 to 18.1%, which is due to the increase in albumin and globulin content during the malting process [70]. Likewise, increasing crude fiber in the bestformulated product (C) is due to the rise in bran matter and the building of dry matter during the germination process, which aligns with Aly et al. [14]. The higher fiber content in the bestformulated sample facilitates digestion and maintains a healthy balance of gut microbes. Similarly, the ash content of muffins rose after malted barley flour substitution, this rise may be due to the high mineral content in barley flour, such as phosphorous, calcium, iron, zinc, sodium, magnesium, etc. correspondence with Youssef et al. [42].

The total antioxidant activity of malted barley flour formulated muffin (C) was found to be higher than the control muffin sample (A). Barley malted flour is responsible for raising the % antioxidant activity because MBF contains numerous polyphenols, which can have antiinflammatory, anti-oxidative, and anticarcinogenic properties aligning with Aly et al. [14]. Eating foods high in antioxidant activity is linked to better health outcomes. Similarly, the muffin with malted barley flour muffin observed an increase in iron and calcium content compared to the wheat muffin, similar to the report revealed by [71]. An increase in calcium and iron can facilitate a person with deficient micronutrients, iron improves blood volume, avoids anemia and tiredness, supports renal function, and promotes cell formation [72]. Calcium strengthens bones and teeth, heart functioning, and blood clotting [73].

4. CONCLUSION

The study focused on enhancing the nutritional and sensory profiles of barley-based products. While its direct application in processed food is so limited, however, it may be combined with other flour to prepare healthy and nutritious products. Malted barley flour (MBF) was observed to raise crude protein, crude fiber, total ash, reducing sugar, antioxidant activity, iron, and calcium, which enhanced the nutritional attributes of MBF-incorporated muffins. The findings of the sensory evaluation highlighted

that muffins prepared from (83.33% WF:16.67% MBF) were observed to be superior in terms of appearance, texture, aroma, taste, and overall acceptability except color. Likewise, the WF: functional properties of flour (83.33% 16.67% MBF) such as water absorption capacity, oil absorption capacity, and emulsion capacity, were found to be a bit higher compared to wheat flour muffins (100% WF). The inclusion of low malted barley flour up to 16.67 parts resulted in muffins with superior nutritional value as well as acceptable sensory attributes. According to statistical analysis, comparing the wheat flour muffin sample A to the malted barley flour substitute muffin sample C (83.33% WF: 16.67% MBF) showed that, there was an enhancement in nutritional attributes including protein, fiber, ash, antioxidant activity, and mineral content. It can be concluded that applying malted barley flour to the production of muffins results in acceptable quality muffins with improved functional nutritional value. Since, barley malt has a variety of nutritional and health-promoting properties (high fiber, mineral content, β -glucan content, antioxidant activity, and improved protein digestibility). Consequently, we can maximize the potential explosion of malted barley flour as a functional food.

ACKNOWLEDGEMENT

We would like to convey our heartfelt gratitude and profound admiration to Assoc. Prof. Dr. Dil Kumar Limbu (Central Campus of Technology CCT, Dharan, Sunsari, Nepal), Prof. Basanta Kumar Rai, (Central Department of Food Technology CDFT, Dharan, Nepal), and Asst. Prof. Navin Gautam (Head of Food Technology Department, Dharan, Nepal) for their guidance, support, persistent inspiration, and insightful suggestions throughout the research period.

COMPETING INTERESTS

Authors have declared that no competing interests exist.

REFERENCES

- Bhaduri S. A comprehensive study on physical properties of two gluten-free flour fortified muffins. J. Food Process. Technol. 2013 Aug 8,4(7):1-4. Available:https://doi.10.4172/2157-7110.1000251
- 2. Lamsal A. Preparation and quality evaluation of oats flour incorporated

muffin. b.tech dissertation. Tribhuvan Univ, Nepal; 2018.

- Karaoğlu M, Kotancilar H. Quality and textural behaviour of par-baked and rebaked cake during prolonged storage. Int. J. Food Sci. Technol. 2009 Dec 12,4(1):93-99. Available:https://doi.org/10.1111/j.1365-2621.2007.01650.x
- Martínez-Cervera S, Sanz T, Salvador A, Fiszman S. Rheological, textural and sensorial properties of low-sucrose muffins reformulated with sucralose/polydextrose. LWT-Food Sci. Technol. 2012 Mar,45(2):213-220. Available:https://doi.org/10.1016/j.lwt.2011. 08.001
- 5. McWilliams M. Food Fundamentals (8th ed.). pearson education, Inc. Los Angeles; 2006.

[ISBN 0130394866].

- 6. Brennan CS, Cleary LJ. The potential use of cereal $(1 \rightarrow 3, 1 \rightarrow 4)$ - β -d-glucans as functional food ingredients. J. cereal sci. 2005 Jul, 42(1):1-13. Available:https://doi.org/10.1016/j.jcs.2005. 01.002
- 7. El-Hashash EF, El-Absy KM. Barley (*Hordeum vulgare L.*) breeding. Advances Plant Breed. Strateg. 2019 Oct 12,5:1-45.
- Shahbandeh M. World barley production from 2008/2009 to 2021/2022. Barley Production Worldwide 2008/2009-2021/2022. New York,NY, USA: Statistal; 2022.

Available:https://www.statista.com/statistic s/271973/world-barley-production-since-2008/

- 9. Zhou M. Barley production and consumption. Genetics and Improvement of Barley Malt Quality: Springer; 2009:1-17.
- 10. Briggs DE. Brewing: Science and Practice. USA: Woodhead Publishing; 2004. ISBN:940-0-957-157
- Moroşan E, Secareanu AA, Musuc AM, Mititelu M, Ioniţă AC, Ozon EA, Raducan ID, Rusu AI, Dărăban AM, Karampelas O. Comparative quality assessment of five bread wheat and five barley cultivars grown in Romania. Int. J. Environ. Res. Public Health. 2022 Sep 5,19(17): 11114. Available:https://doi.org/10.3390/ijerph191 711114
- 12. Rimm E, Ascherio A, Giovannucci E, Spiegelman D, Stampfer M, Willett W.

Vegetable, fruit, and cereal fiber intake and risk of coronary heart disease among men. 1996 Feb 14,275(6):447-451. Available:https://doi.org/10.1001/jama.199

Available:https://doi.org/10.1001/jama.199 6.03530300031036

- Truswell A. Cereal grains and coronary heart disease. 2002 Feb 5,56(1):1-14. Available:https://doi.org/10.1038/sj.ejcn.16 01283
- 14. Aly AA, EI-Deeb FE, Abdelazeem AA, Hameed AM, Alfi AA, Alessa H, Alrefaei AF. Addition of whole barley flour as a partial substitute of wheat flour to enhance the nutritional value of biscuits. 2021 May,14(5):103112.
- Holtekjølen A, Bævre A, Rødbotten M, Berg H, Knutsen S. Antioxidant properties and sensory profiles of breads containing barley flour. Food chem. 2008 Sep 15,110(2):414-421. Available:https://doi.org/10.1016/j.foodche m.2008.02.054
- Sharma P, Gujral H. Cookie making behavior of wheat-barley flour blends and effects on antioxidant properties. LWT-Food Sci. Technol. 2014 Jan 1,55(1):301-307. Available:https://doi.org/10.1016/j.lwt.2013.

Available:https://doi.org/10.1016/j.lwt.2013. 08.019

- Carvalho DO, Goncalves LM, Guido LF. Overall antioxidant properties of malt and how they are influenced by the individual constituents of barley and the malting process. Comp. rev. food sci. food safety. 2016 Jul 27,15(5):927-943 Available:https://do.org/10.1111/1541-4337.12218
- Singh A, Rehal J, Kaur A, Jyot G. Enhancement of attributes of cereals by germination and fermentation: A review. Crit. Rev. Food Sci. Nutr. 2015 Apr 1,55(11):1575-1589. Available:https://doi.org/10.1080/10408398 .2012.706661
- Pauter P, Różańska M, Wiza P, Dworczak S, Grobelna N, Sarbak, P, Kowalczewski P. Effects of the replacement of wheat flour with cricket powder on the characteristics of muffins. 2018;17, 227-233. Available:https://www.food.actapol.net/volu me17/issue3/4 3 2018.pdf
- 20. Siddiqi RA, Singh TP, Rani M, Sogi DS, Bhat MA. Diversity in grain, flour, amino acid composition, protein profiling, and proportion of total flour proteins of different wheat cultivars of North India. Frontier. Nutr. 2020 Sep 8,7:141.

Available:https://doi.org/10.3389/fnut.2020. 00141

 Rimsten L, Haraldsson AK, Andersson R, Alminge M, Sandberg AS, Åman P. Effects of malting on β-glucanase and phytase activity in barley grain. J. Sci. Food Agri. 2002 May 13, 82(8):904-912.

Available:https://doi.org/10.1002/jsfa.1135

 Izydorczyk M, Chornick T, Paulley F, Edwards N, Dexter J. Physicochemical properties of hull-less barley fibre-rich fractions varying in particle size and their potential as functional ingredients in twolayer flat bread. Food Chem. 2008 May 15,108(2):561-570. Available:https://doi.org/10.1016/j.foodche

m.2007.11.012

- Skendi A, Biliaderis C, Papageorgiou M, Izydorczyk M. Effects of two barley βglucan isolates on wheat flour dough and bread properties. Food chem. 2010 Apr 1,119(3):1159-1167. Available:https://doi.org/10.1016/j.foodche m.2009.08.030
- Collar C, Angioloni A. Nutritional and functional performance of high β-glucan barley flours in breadmaking: Mixed breads versus wheat breads. European Food Res. Technol. 2013 Nov 22,238:459-469. Available:

https://www.researchgate.net/publication/2 60813195

- El-Yamlahi A, Berny E, Hammoumi A, Ouhssine M. Effect of barley (*Hordeum vulgare L.*) flour incorporation on the baking quality of wheat (*Triticum aestivum L.*) flour. J. Chem. Pharm. Res. 2013 Jul 31,2(5):162-170. Available:https://www.researchgate.net/pu blication/286577875
- 26. Taylor DG. Brewing ales with malted cereals other than barley. Ferm. 2000; 12(6):18-20.
- 27. Webster FH, Wood P. Oat utilization: Past, present, and future. Oats: Chem. technol. 2011; 347-361
- Hugo L, Rooney L, Taylor J. Fermented sorghum as a functional ingredient in composite breads. Cereal Chem. 2003 Sep 15,80(5):495-499. Available:https://doi.org/10.1094/CCHEM.2 003.80.5.495
- Ojha P, Gautam N, Subedi U, Dhami NB. Malting quality of seven genotypes of barley grown in Nepal. Food Sci. Nutr. 2020 Jul 19,8(9):4794-4804. Available:https://doi:org/10.1002/fsn3.1743

- Smith JW, Kroker-Lobos MF, Lazo M, Rivera-Andrade A, Egner PA, Wedemeyer H, Torres O, Freedman ND, McGlynn KA, Guallar E. Aflatoxin and viral hepatitis exposures in Guatemala: Molecular biomarkers reveal a unique profile of risk factors in a region of high liver cancer incidence. 2017 Dec 13,12(12). Available:https://doi.org/10.1371/journal.po ne.0189255
- 31. Rahman R, Hiregoudar S, Veeranagouda M, Ramachandra C, Kammar M, Nidoni U, Roopa R. Physico-chemical, textural and sensory properties of muffins fortified with wheat grass powder. Agric. Sci Karnataka. 2015 Mar,28(1):79-82.
- 32. AOAC. Association of Official Analytical Chemists. Official Methods of Analysis (19ed). Maryland, USA; 2012.
- 33. Ranganna S. Handbook of analysis and quality control for fruit and vegetable products. Tata McGraw-Hill Education; 1986.

ISBN:0074518518

- 34. Narayana K, Narasinga Rao MS. Functional properties of raw and heat processed winged bean (Psophocarpus tetragonolobus) flour. J. food sci. 1982 Sep,47(5):1534-1538. Available:https://doi.org/10.1111/j.1365-2621.1982.tb04976.x
- 35. Okezie BO, Bello A. Physicochemical and functional properties of winged bean flour and isolate compared with soy isolate. J. Food sci. 1988 Mar,53(2):450-454. Available:https://doi.org/10.1111/j.1365-2621.1988.tb07728.x
- Abbey BW, Ibeh GO. Functional properties of raw and heat processed cowpea (Vigna unguiculata, Walp) flour. J. food sci. 1988 Nov,53(6):1775-1777. Available:https://doi.org/10.1111/j.1365-2621.1988.tb07840.x
- Vignoli JA, Bassoli D, Benassi MT. Antioxidant activity, polyphenols, caffeine and melanoidins in soluble coffee: The influence of processing conditions and raw material. Food chem. 2011 Feb 1,124 (3):863-868. Available:https://doi.org/10.1016/j.foodche
- m.2010.07.008
 38. Bent A, Bennion E, Bamford G. The technology of cake making. Springer Science and Business Media 6thEd; 2013. ISBN:1475766904
- 39. Payne RW, Murray DA, Harding SA. An introduction to the GenStat command

language" (22 ed.). Hemel Hempstead,. UK.: VSN International; 2011.

- Buragohain P, Saikia DK, Sotelo-Cardona P, Srinivasan R. Evaluation of biopesticides against the South American tomato leaf miner, Tuta absoluta Meyrick (*Lepidoptera: gelechiidae*) in India. Horticul. 2021 Sep 18,7(9):325. Available:https://doi.org/10.3390/horticultur ae7090325
- 41. DFTQC. Nepalese Food Composition Table. Department of Food Technology and Quality Control (Ministry of Agricultural Development), Nepal. 2017:8. Available:http://www.dftqc.gov.np/downloa dfile/Food%20Composition%20Table%202 017

[Accessed Accessed 30 May 2022]

- 42. Youssef M, El-Fishawy F, Ramadan E, El-Rahman AM. Nutritional assessment of barley, talbina and their germinated products. Scient. J. Crop Sci. 2013 Mar 13,2(1):8-19.
- 43. Sarwar G. Preparation and quality evaluation of composite bread from wheat flour and finger millet flour (malted and unmalted). B.Tech. (Food) Dissertation. Tribhuvan Univ., Nepal; 2010.
- 44. Arif M, Bangash JA, Khan F, Abid H. Effect of soaking and malting on the selected nutrient profile of barley. Pak. J. Biochem. Mol. Biol. 2011 Jan 25,44(1):18-21.
- 45. Traore T, Mouquet C, Icard-Vernière C, Traore A, Trèche S. Changes in nutrient composition, phytate and cyanide contents and α-amylase activity during cereal malting in small production units in Ouagadougou (Burkina Faso). Food chem. 2004 Nov 1, 88(1):105-114. Available:https://doi.org/10.1016/j.foodche m.2004.01.032
- Lin J, Gu Y, Bian K. Bulk and surface chemical composition of wheat flour particles of different sizes. J. Chem. 2019 Apr 22, 2:222-229. Available:https://doi.org/10.1155/2019/510 1684
- Cheng YF, Bhat R. Physicochemical and sensory quality evaluation of chapati (Indian flat bread) produced by utilizing underutilized jering (Pithecellobium jiringa Jack.) legume and wheat composite flours. Int. Food Research J. 2015,22(6).
- 48. Ikhtiar K, Alam Z. Nutritional composition of Pakistani wheat varieties. J. Zhejiang Univ. Sci. 2007 Jul,8:555-559.

- 49. Narsih N, Yunianta Y, Harijono H. The study of germination and soaking time to improve nutritional quality of sorghum seed. Int. Food Res. J. 2012 May 22,4(19):1429-1432.
- 50. Shrestha A. Preparation and Quality Evaluation of Chickpea Flour Incorporated Muffin and its Storage stability. B.Tech Dissertation. Tribhuvan Univ, Nepal; 2022.
- 51. Behera SM, Srivastav PP. Recent advances in development of multi grain bakery products: A review. Int. J. Curr. Microbiol. App. Sci. 2018 Nov 5,7(5):1604-1618.

Available:https://doi.org/10.20546/ijcmas.2 018.705.190

- 52. Mandge HM, Sharma S, Dar BN. Instant multigrain porridge: Effect of cooking treatment on physicochemical and functional properties. J. Food Sci. Technol. 2014 Aug 2,51:97-103.
- 53. Šramková Z, Gregová E, Šturdík E. Chemical composition and nutritional quality of wheat grain. Acta. chimica. Slovaca. 2009,2(1):115-138.
- 54. Farooqui A, Syed HM, Talpade NN, Sontakke MD, Ghatge PU. Influence of germination on chemical and nutritional properties of Barley flour. J. Pharmaco. Phytochem. 2018,7(2):3855-3858.
- Liu RH. Whole grain phytochemicals and health. J. of cereal sci. 2007 Nov,46(3):207-219. Available:https://doi.10.1016/j.jcs.2007.06. 010
- 56. Esatbeyoglu T, Aslam J, Hussain A, Mueen Ud-Din G, Kausar T, Siddique T, Kabir K, Gorsi FI, Haroon H, Nisar R. Utilization of Malted Barley Flour as Replacement of Wheat Flour to Improve Technological, Rheological, Physicochemical and Organoleptic Parameters of Fortified Breads. Front. Sust. Food Sy. 2023 Sep 27,7:1230374. Available:https://doi.org/10.3389/fsufs.202 3.1230374
- 57. Adeleke RO, Odedeji JO. Functional properties of wheat and sweet potato flour blends. Paki. J. Nutri. 2010;9(6):535-538.
- Aremo MO, Olaofe O. Functional properties of some Nigerian varieties of legume seed flours and flour concentration effect on foaming and gelation properties. J. Food Technol. 2007;5:109-115.
- 59. Udensi EA. Effects of fermentation and germination on the physicochemical properties of Mucuna cochinchinensis

protein isolate. African J. Biotechnol. 2006 May 16,5(10):896.

- Hu XZ, Zheng JM, Li XP, Xu C, Zhao Q. Chemical composition and sensory characteristics of oat flakes: A comparative study of naked oat flakes from China and hulled oat flakes from Western countries. J. Cereal Sci. 2014 Sep;60(2):297-301. Available:https://doi.org/10.1016/j.jcs.2014. 05.015
- Maforimbo E, Skurray G, Uthayakumaran S, Wrigley C. Incorporation of soy proteins into the wheat–gluten matrix during dough mixing. J. cereal sci. 2008 Mar;47(2):380-385.

Available:https://doi.org/10.1016/j.jcs.2007. 01.003

62. Dhingra S, Jood S. Organoleptic and nutritional evaluation of wheat breads supplemented with soybean and barley flour. Food Chem. 2002 Jun,77(4):479-488.

Available:https://doi.org/10.1016/S0308-8146(01)00387-9

- Duta DE, Culetu A. Evaluation of rheological, physicochemical, thermal, mechanical and sensory properties of oatbased gluten free cookies. J. Food Eng. 2015 Oct,162:1-8. Available:https://doi.org/10.1016/j.jfoodeng .2015.04.002
- 64. Masoodi L, Bashir V. Fortification of biscuit with flaxseed: Biscuit production and quality evaluation. J .Environ. Sci. Toxicol. Food Technol. 2012;1(2):06-09.
- Johnson SK, Kaur G, Luitel S, Hoang LAP, Bhattarai RR. Replacement of buckwheat by black sorghum flour on soba-type noodles. Int. J. Food Sci. Technol. (2021) Aug 30,56(11):5861-5870.

Available:https://doi.org/10.1111/ijfs.15326

 Shalini S, Swathi T, Geetha S, Ramasamy D. Study on Physicochemical Properties of Multigrain Mix Incorporated With Unripe Banana Flour. Chem. Sci. Rev. Letters. 2020;9(35):709-713.

67. Udeh HO. KG. Jideani Duodu AO. period Malting effect on the phenolic composition and antioxidant activity of finger millet (Eleusine coracana L. Gaertn) flour. Mol. 2018 Aug 21, 23(9):2091.

Available:https://doi.org/10.3390/molecules 23092091

 Chiou BS, Jafri H, Cao T, Robertson GH, Gregorski KS, Imam SH, Glenn GM, Orts WJ. Modification of wheat gluten with citric acid to produce superabsorbent materials. J. app. poly. sci. 2013 Feb 18,129(6):3192-3197.
 Available:https://doi.org/10.1002/app.3904

Available:https://doi.org/10.1002/app.3904 4

- 69. Eisa HA. The effect of using gluten free flours on the palatability, texture and water activity of white chocolate chip Macadamia Nut Cookies. Individual project written report. Food. Nutr. 2006; 453.
- Celus I, Brijs K, Delcour JA. The effects of malting and mashing on barley protein extractability. 2006 Sep,44(2):203-211. Available:https://doi.org/10.1016/j.jcs.2006. 06.003
- Sharma S, Gupta JP, Nagi H, Kumar R. Effect of incorporation of corn byproducts on quality of baked and extruded products from wheat flour and semolina. 2012 Feb 19,49:580-586.
- 72. Pandey S, Kunwar N. Role of barley flour product and its impact on human health. Pharma Innov. J. (2023).Apr 13,5(40):1500-1502.

Available:www.thepharmajournal.com

 Maresz, K. Proper calcium use: vitamin K2 as a promoter of bone and cardiovascular health. Integ. Med. A Clinic. J. 2015 Feb,14(1):34.
 PMC:4566462

© Copyright (2024): Author(s). The licensee is the journal publisher. This is an Open Access article distributed under the terms of the Creative Commons Attribution License (http://creativecommons.org/licenses/by/4.0), which permits unrestricted use, distribution, and reproduction in any medium, provided the original work is properly cited.

Peer-review history: The peer review history for this paper can be accessed here: https://www.sdiarticle5.com/review-history/115536